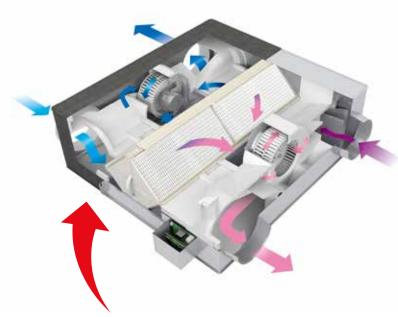


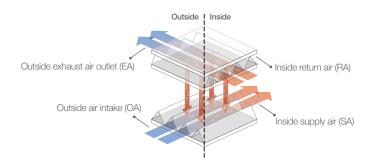
# Introducing Lossnay

Lossnay is a complete heat exchange ventilation system that uses a paper core to perform temperature (sensible heat) and humidity (latent heat) exchange.

The diagram below provides an overview of how this process takes place inside of the Lossay system.



The concept of sensible heat and latent heat exchange using Lossnay core







# Contents

Line Up	4
The Need for Ventilation	5
Mitsubishi Electric Air Management	6
LGH Series	8
Control	10
<b>Energy Saving Features</b>	12
<b>GUF Series</b>	13
Remote Controllers	18
Optional Parts	19
Specifications	20

# Line Up

Lossnay by Mitsubishi Electric is an advanced Fresh Air Heat Recovery Ventilation System that captures and filters fresh outdoor air to replace indoor stale air for an all-round healthier, drier and warmer home. But what makes Lossnay so different from other ventilation systems is our patented Heat Exchanger, which is the source of the heat recovery capabilities of the Lossnay ventilation unit and provides several important benefits.



#### **LGH-RVX Series**

This commercially oriented system can be utilised virtually anywhere with high performance functions.



#### **LGH-RVXT Series**

Thin large air volume models in LGH series with high performance functions.



#### **GUF Series**

Heat recovery with heating and cooling system using the heat resource of City Multi outdoor unit.



#### VL-220CZGV-E

Centralised ventilation for residential use with sensible heat exchange.

Application	Air Volume Model	150 CMH	250 CMH	350 CMH	500 CMH	650 CMH	800 CMH	1000 CMH	1500 CMH	2000 CMH	2500 CMH
	LGH-RVX Series	1	1	1	1	1	1	1	1	✓	
Commercial Use	LGH-RVXT Series								1	<b>√</b>	1
	GUF Series				1			1			
Residential Use	VL-220CZGV-E		1								

<sup>\*</sup>While every effort has been made to represent product colours herein accurately, slight deviations from actual colour may be noted due to the printing process.

# The Need for Ventilation

#### The Need for Fresh Air

Poor air quality can be attributed to many problems arising in the workplace and in the home. It is believed to contribute to a significant loss in productivity, low morale and higher rates of sickness. Providing good ventilation in residential and commercial buildings is to provide conditions under which people can live and work comfortably and safely.

# Effect of oxygen deficiency on the human body 0 5 10 15 20 Normal air concentration Safe limit Breathing / Pulse increases headaches, nausea, vomiting Dizziness, nausea, muscle weakness (leading to death) Facial pallor, unconscious vomiting 10% Lapse into a coma and die in 8 minutes Respiratory arrest, convulsion death 6%

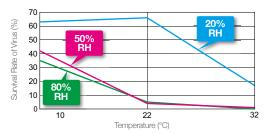
Source: SE Series "Safety of New Construction" Author: "Oxygen Deficiency" Doctor of Medicine/ Hiroshi Yamaguchi, issued by Research Institute for Safety Engineering

#### The Need for Appropriate Humidity Management

Viruses such as influenza are found to be active and the survival rate is high in low humidity and dry environments.

In general, the survival rate is said to decrease significantly when the relative humidity (RH) is 50% or more when the temperature is 20°C. During the winter, keeping an appropriate humidity and heating temperature can help prevent influenza.

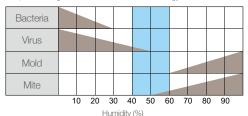
#### Influenza virus survival rate



Source: Survival rate after 6 hours by G.J. Harper, Takehito Takano and other "Health Housing Science Seminar"

#### Activity range of microorganisms by humidity range

Doptimum range for human health Size of Energy



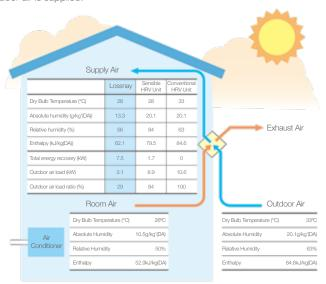
Source: ASHRAE Trans. 91 - 1B (1985)

#### What can be improved by introducing Lossnay?

Ventilation with maximised comfort.

#### In Summer:

Air similar to the conditions of the cooled (dehumidified) indoor air is supplied.

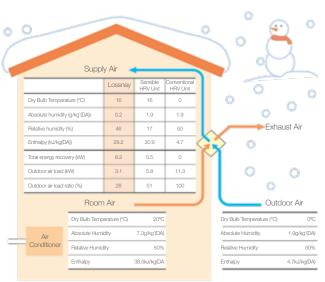


#### Heat Recovery Calculation

 $\label{eq:local_$ 

#### In Winter:

Air similar to the conditions of the heated (humidified) indoor air is supplied.



#### Heat Recovery Calculation

 $\begin{array}{l} \mbox{Indoor Supply} \\ \mbox{Air Temperature (°C)} = \left\{ \begin{array}{ll} \mbox{Indoor} \\ \mbox{Temperature (°C)} \end{array} \right. \\ \mbox{Temperature (°C)} \end{array} \\ \mbox{X} \quad \begin{array}{ll} \mbox{Temp Recovery} \\ \mbox{Efficiency (%)} \end{array} \\ \mbox{Y} \quad \begin{array}{ll} \mbox{Indoor} \\ \mbox{Temperature (°C)} \end{array} \\ \mbox{Calculation example: } 16^{\circ}C = (20^{\circ}C - 0^{\circ}C) \times 80\% + 0^{\circ}C \end{array}$ 

<sup>\*</sup>The above applies to the case of LGH-100RVX (fan speed 4)


<sup>\*</sup>The above applies to the case of LGH-100RVX (fan speed 4)

# Mitsubishi Electric Air Management

For a healthier, more comfortable workplace and home.

# OUR SOLUTIONS FOR BETTER AIR MANAGEMENT

Mitsubishi Electric has developed the Lossnay in order to better manage the air in highly populated indoor environments such as workplaces and homes. These areas require complex systems in order to move fresh comfortable air throughout. However each of these are distinctly different in their requirements.



**LGH-RVXT Series** 

VL-220CZGV-E

#### **WORKPLACE BENEFITS**

The Lossnay Fresh Air Energy Recovery Systems set a new standard in ventilation by recovering heat from the air inside your office and transferring it to fresh, dry air introduced from outside. Not only providing energy recovery savings in summer by cooling the warmer fresh air to an acceptable level but also providing excellent energy efficiency in winter. Lossnay heat exchangers have an efficiency of approximately 82%\* thereby eliminating the need for additional electric elements.



#### **Easy Installation**

• Installable in tight ceiling spaces.



#### **Energy Efficiency**

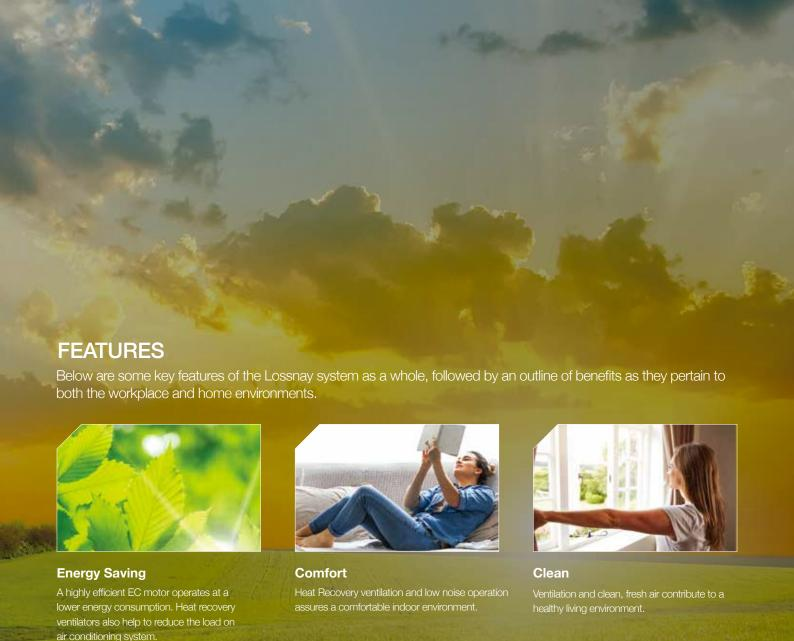
- Heat recovery ventilation.
- Scheduled ventilation programs.



#### **Improve Indoor Air Quality**

- Ventilation on demand.
- Simultaneous air supply and exhaust.

<sup>\*</sup>Refer to calculations on the bottom of the page 5.



#### HOUSEHOLD BENEFITS

Lossnay is the ultimate home ventilation system that provides fresh clean air. Featuring the new advanced Diamond Heat Exchanger, heat is recovered from both outgoing stale air as well as from damp areas such as kitchens and bathrooms. This heat is utilised to pre-heat incoming fresh air so your heating system is not required to work as hard to maintain desired room temperature.



# Quiet and Comfortable Operation

- Quieter operation\*.
- Minimises temperature difference.
- Filter cuts pollen and dust for fresh clean air.

 $^{\ast}\mbox{Measured}$  on the lowest fan speed.



#### **Save on Energy Costs**

- Minimise energy consumption.
- Heat recovery ventilation.



# Maintain a Healthy Living Environment

- 24 hours ventilation.
- Simultaneous air supply and exhaust.

# LGH Series

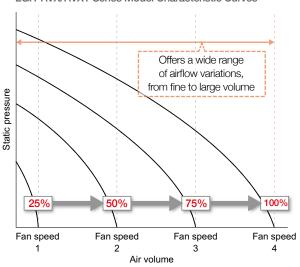
#### IMPROVED AIR VOLUME RANGE

#### Wide Range Air Volume

The LGH-RVX/RVXT are equipped with four fan speeds. In addition, each speed has a range setting of 25, 50, 75 and 100%, allowing much finer air volume control.

When used in combination with the  ${\rm CO_2}$  sensor or timer function, the air volume can be controlled according to conditions that produce better performance and reduce power consumption.

#### LGH-RVX/RVXT Series Model Characteristic Curves

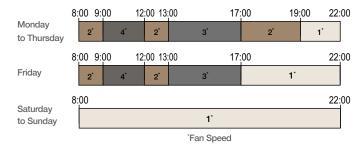


#### **Weekly Timer**


The operation pattern for each day of the week, On/Off and air volume can be set using the weekly timer function (up to eight zones per day).

Compared to previous models, much finer operation control contributes to enhanced energy saving operation. With a wider range of air volumes the Lossnay RVX/RVXT units enable optimised ventilation not just at different times of the day, but for different days of the week as well, enabling further energy savings.

#### LGH-RVX/RVXT Series Model



#### Total Power Consumption in a Week



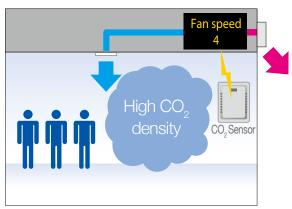
#### \*Comparison of LGH-100RX5-E and LGH-100RVX-E.

#### Air Volume Control by CO<sub>2</sub> Sensor

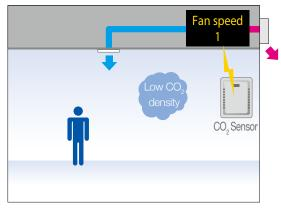
An external  ${\rm CO_2}$  sensor can be connected directly to the Lossnay RVX/RVXT units, allowing the fan speed to vary according to the  ${\rm CO_2}$  levels detected.

When the  ${\rm CO}_2$  concentration is low, the unit can operate at a lower air volume compared to previous models and this improves total heat exchange efficiency and contributes to energy saving.

#### Fan Speed 4



#### Fan Speed 1



# P-Q Curve Image default +1 +2 +3 +4 +4 Fan speed Fan speed Fan speed 1 Air volume Fan speed 4 Air volume

#### **Improved External Static Pressure**

External static pressure has been improved compared to previous models.

By increasing the external static pressure, flexible duct work installation is possible thus, allowing flexibility with existing installations.

#### **Fan Speed Adjustment Function**

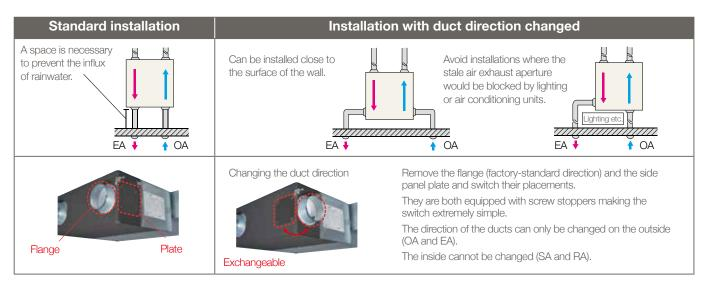
The default fan speed value can be adjusted slightly. Use the PZ-61DR-E remote controller to reset the speed.

- 1. The fan speed will be adjusted automatically after a given period of time to allow for increased filter static.
- 2. After the unit is installed, if the air volume is slightly lower than the desired airflow, it is possible to make fine adjustments from the unit's dip switches.

### IMPROVED INSTALLATION

#### Connect ducts in two different directions (OA, EA side)

Ducts can be connected in two different directions to the outdoor vents, thanks to collars and aperture plates that can be interchangeably placed in two different positions. This flexibility allows for installations close to the surface of a wall and helps avoid cases where the stale air exhaust vent would be blocked by an obstruction of some kind. This makes both planning and installation that much simpler.

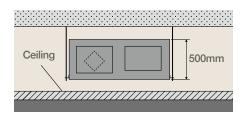


#### OA/EA square duct (LGH-150 / 200RVX-E)

OA/EA is a square duct. This simplifies installation and reduces total installation time.

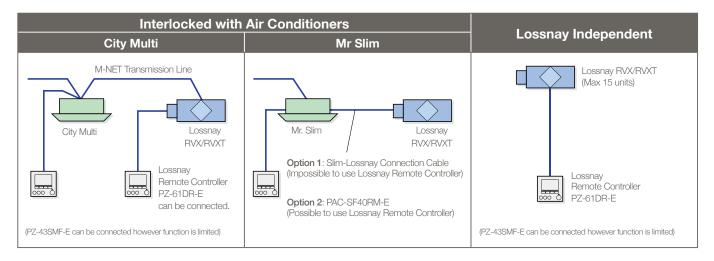
#### Thin new series (LGH-RVXT-E)

The LGH-RVXT-E series have a large air volume of 417 - 694 L/s, with a thin body at 500mm. Installing the unit behind the ceiling is easy.

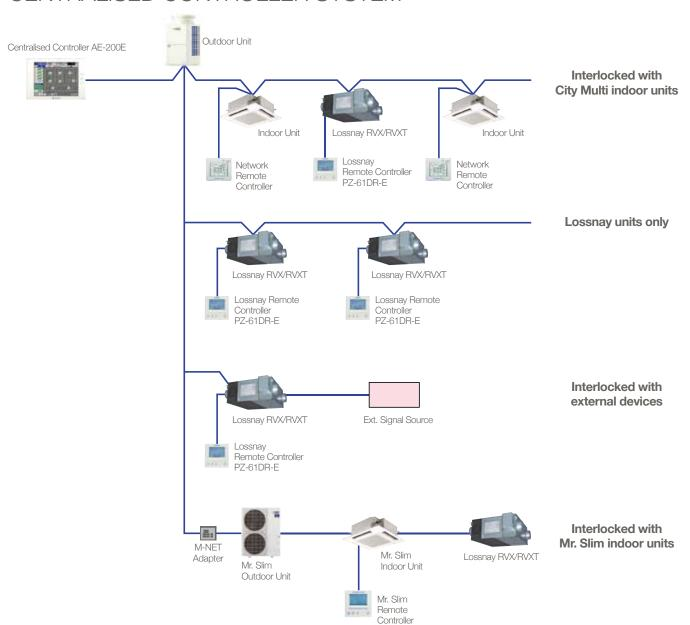


# Control

## SIMPLE CONTROL WITH THE PZ-61DR-E REMOTE CONTROLLER



### CENTRALISED CONTROLLER SYSTEM

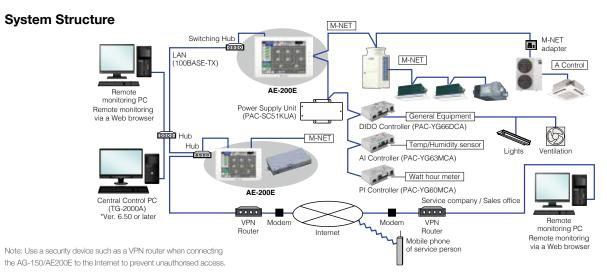


# FEATURES OF CENTRALISED CONTROLLER "AE-200E"

#### In an easy and flexible manner, an optimum system can be established according to the scale of the facilities.

Control up to 50 indoor units of air conditioning equipment. By using three units of expansion controller "AE-50E", the centralised control is capable of controlling a maximum of 200 units. Connection with PC allows implementation of control on more than 200 indoor units via Web Browser. \*

\*Please contact your local distributor for when the feature is required.



Function	☐ : Each unit ○ : Each group ● : Each b	llock $\triangle$ : Each floor		X∶ Not available
Item	Description		Operations	Display
Controllable number of unit	Up to 50 units/50 groups			
On/Off	ON and OFF operation for the air conditioning units and general equipment.		00∆●	00

On/Off	ON and OFF operation for the air conditioning units and general equipment.  (To operate general equipment, PAC-YG66DCA is required.)	00△●	00
Operation mode	Switches between several operation modes depending on the air conditioning unit. Air conditioning unit: Cool/Dry/Auto(*)/Fan/Heat LOSSNAY unit: Heat Recovery/Bypass/Auto CAHV, Air To Water (PWFY) units: Heating, Heating ECO, Hot Water, Anti-freeze, Cooling(**) * Auto mode is for CITY MULTI R2 and WR2 series only.  ** Only PWFY	○◎△●	0
Temperature setting	Cool/Dry: 19°C -35°C [14°C -30°C] Heat: 4.5°C -28°C [17°C -28°C] Auto: 19°C -28°C [17°C -28°C] The range of temperature depends on the air conditioning unit. [ ] in case of using middle-temperature on PDFY, PEFY-VML/VMR/VMS/VMH-by setting DipSW7-1 to ON. PEFY-P-VMH-E-F is excluded.	0@∆●	0
Fan speed setting	Models with 4 air flow speed settings: Hi/Mid-2/Mid-1/Low Models with 3 air flow speed settings: Hi/Mid/Low Models with 2 air flow speed settings: Hi/Low Fan speed setting (including Auto) varies depending on the model.	0@△●	0
Air flow direction setting	Air flow direction angles, 4-angles or 5-angles Swing, Auto (Louver cannot be set).	00△●	0
Schedule operation	Weekly schedule can be set by groups based on daily operation pattern.	00△●	0
Permit/prohibit local operation	Individually prohibits operation of each local remote controller function.  (On/Off, Operation mode, Set temperature, Filter sign reset, Air Direction*, Fan Speed*, Timer*)  * This function depends on the model.	0@∆●	0
Indoor unit intake temperature	Measures the intake temperature of the indoor unit only when the indoor unit is operating.	×	0
Error	When an error is currently occurring on an air conditioning unit, the afflicted unit and the error code are displayed.	×	
Test run	This operates air conditioning units in test run mode.	00△●	0
Ventilation interlock	The ventilation unit (LOSSNAY) is able to automatically start its operation when operation of the interlocked indoor unit starts.	00△●	0
External input/output	By using optional external input/output adapter (PAC-YG10HA-E) you can set and monitor the following.  Input : By level signal : "Batch On/Off", "Batch emergency stop"  By pulse signal : "Batch On/Off", "Enable/disable local remote controller"  Output : "On/Off", "Error/Normal"	0	0
Energy Management	Bar Graph: Indoor unit Electric Energy, FAN operation time, Thermo-ON time (TOTAL, Cooling, Heating) can be displayed hourly, daily and monthly.  Line Graph: Outdoor temp., Room temp., Set temp. (Heating, Cooling) Input from PAC-YG63MCA and temp. From AHC.	×	□○●
Advanced HVAC Controller (AHC)	The status of AHC can only be monitored.	×	0
Smart ME controller	The status of sensor on this controller can be monitored.	×	0
Smartphone/Tablet	The specified Web browser on iOS and Android OS can monitor and operate AE-200E. *2	0	0
New Web design	The web screen design is renewed for user friendly interface. *2	00△●	0
Initial setting software	The initial setting can be configured without the connection of AE-200E. *2	×	×
Apportionment of power consumption	Apportionment of power consumption can be calculated on AE-200 without TG-2000A. *2	•	□●
BACnet® communication	ANSI/ASHRAE 135-2010 (ISO16484-5) is supported and approved by the BTL. *2	0	×

<sup>\*2</sup> Please contact your local distributor for when the feature is required.

# **Energy Saving Features**

# FLEXIBILITY IN SETTING NIGHT PURGE AND AUTO VENTILATION HAVE IMPROVED

#### **Night Purge**

During the summer season, the Night Purge mode draws cooler outside air into the room at night. This energy conservation mode reduces the load when the air conditioning is started up the next morning. With new models, it is possible to manually engage and set\* the night purge operation.

\* Settings can only be made using the PZ-61DR-E.

#### Current Model

Operating Time

Possible to set to any time.





## VENTILATION MODE SWITCHING

With operation from PZ-61DR-E, it is possible to select manual switching or automatic switching between "Lossnay ventilation (with heat exchange)" and "Bypass ventilation (without heat exchange)". With the previous model, the auto ventilation mode was based on the initial programmed setting; however, with the new model it is possible to set three setting points, as shown in the table on the right.

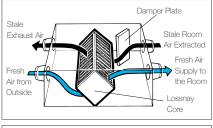
\* Settings can only be made using the PZ-61DR-E.

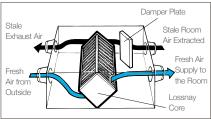
#### What is Lossnay Ventilation?

Room air is discharged to outside via Lossnay core. Heat exchanged outside air is supplied to the room. In summer and winter, air conditioning energy can be recovered by Lossnay unit.

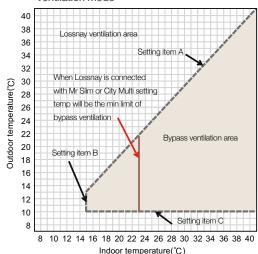
#### What is Bypass Ventilation?

Stale room air is discharged to outside without passing through the Lossnay core. In spring and autumn when air conditioning is not necessary, the unit operates in bypass ventilation mode.





## Bypass/Lossnay Ventilation map in automatic ventilation mode

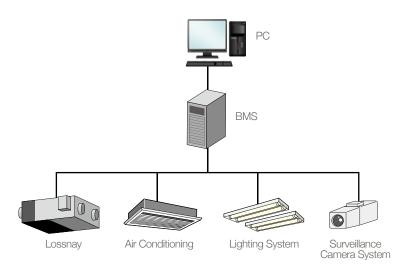


#### Improved Control with a BMS System

Using a 0-10V signal from the Building Management System, the air volume of the Lossnay unit can be changed.

#### Connection example: BMS (Building Management System)

Input voltage [VDC]	Fan Speed	Fan Speed Changing from Remote Controller
0 -1.0	-	Available
1.5 - 2.5	1	Not Available
3.5 - 4.5	2	Not Available
5.5 - 7.0	3	Not Available
8.5 - 10.0	4	Not Available



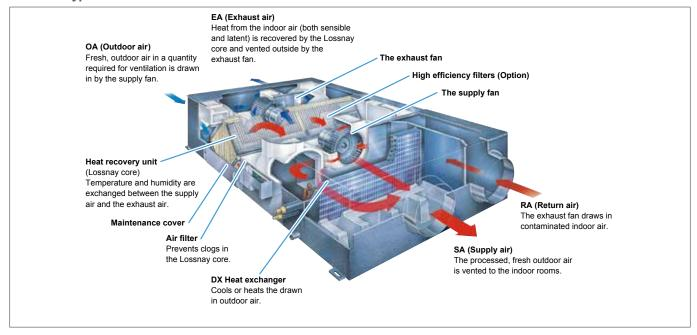
# **GUF Series**

#### VENTILATION AND AIR CONDITIONING

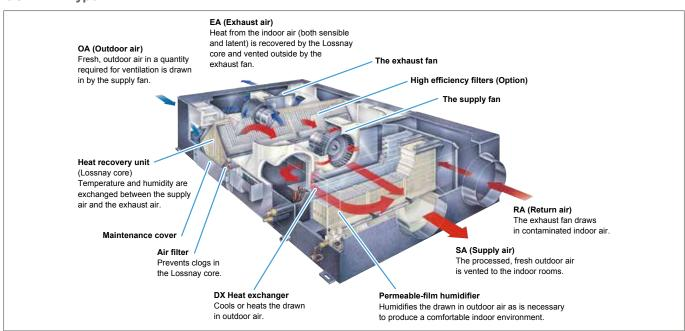
The OA (Outdoor air) Processing Unit creates an optimum environment while providing substantial energy savings. The OA Processing Unit comprises forced air ventilation, heat recovery, heating and cooling, and air purification. This total air conditioning system keeps indoor air fresh and comfortable all year round, and keeps it free of contaminants. Inside the OA Processing Unit is the Lossnay core, a heat exchange unit that transfers heat efficiently, cutting ventilation load by as much as 70%.

A remarkable product found nowhere else, this special combination of functionality and performance contained within a single unit ensures users ample comfort, good health, and energy savings.

#### **GUF-RD** type



#### **GUF-RDH** type



## PERMEABLE FILM HUMIDIFIER (GUF-RDH ONLY)

#### **Comfortable Level of Humidity for Exceptional Air Quality**

The OA Processing Unit is equipped with a permeable film humidifier developed by Mitsubishi Electric. Steam transmission efficiency has been improved by lowering the resistance of the material. By providing an optimum level of humidity, the OA Processing Unit creates a comfortable interior environment which may prevent irritations such as dried out eyes or a parched throat that can be caused by insufficiently low levels of humidity in the air.

#### **Highly Efficient Humidification**

Improvements in the system of airflow patterns and water injection techniques have resulted in a substantial increase in humidifying volume. The system also controls the humidity level of the air that is exhausted, ensuring an efficient, environmentally friendly manner of operation.

Note: In the case in which the level of residual impurities exceeds 100mg/l please use a water purifier.

#### **DUAL-FAN SYSTEM**

#### **Reliable Ventilation**

The OA Processing Unit utilises a dual-fan configuration for the intake and exhaust of air from a building. A forced air method is incorporated for the simultaneous supply and exhaust of air to support effective ventilation even in highly insulated airtight rooms. The Lossnay core is designed in such a way that the passages for air being drawn into and exhausted from a building are entirely separate. This setup prevents the mixing of indoor and outdoor air for safe, reliable ventilation.

#### FREE COOLING

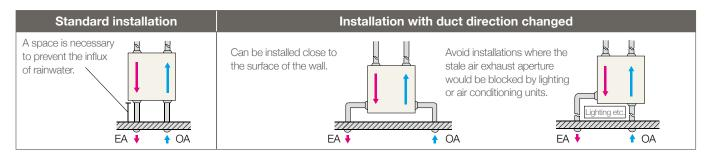
When the air conditioning system is operating in its cooling mode and the temperature of the air outdoors drops below the temperature indoors (e.g. a summer night), the OA Processing Unit detects this and automatically switches to a mode of operation which bypasses the heat recovery unit. Bringing in cool air from outside serves to help reduce the air conditioner's cooling load.

#### HEAT PROCESSING

A direct expansion heat exchanger is incorporated to compensate for any heat loss that may occur during ventilation. It also improves the efficiency of humidification in the winter.

#### VARIABLE DUCT POSITIONS

The connection position of the outside duct is variable allowing for more complicated duct installations.



<sup>\*</sup>There is no pressure loss with a change in the duct position.

# **VL** Series

#### **SMART VENTILATION**

#### More comfortable!

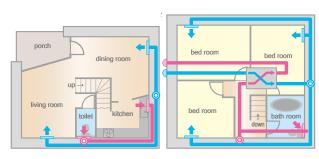
- Minimises temperature difference.
- · Reduces outside noise.
- Filter cuts pollen and dust for fresh clean air.

#### More energy saving!

- 86% maximum exchange efficiency.
- Reduces load on air conditioning (heating and cooling).

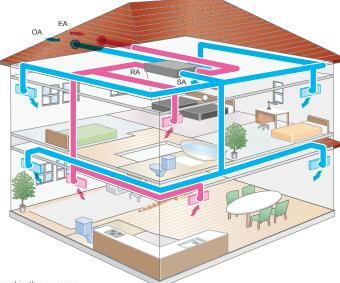
One Lossnay unit provides 24 hours ventilation for the entire house from the living areas to the bathroom. The heat recovery system provides fresh air at a comfortable air temperature.

The energy saved by using Lossnay contributes directly towards lowering heating or cooling expenses. The sensible heat exchanger type is effective for decreasing excess humidity in the winter.



2F

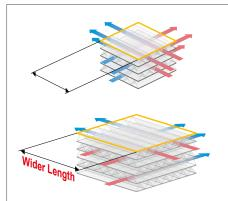




#### PRODUCT MERITS

#### **Newly Developed Heat Exchanger**

- During ventilation, Lossnay recovers warmth in the winter and keeps air cool in the summer.
- Reducing heating and cooling loads with a maximum exchange efficiency of 86%.



#### Normal Square Heat Exchanger

Simple structure contributes to minimise pressure loss and reduce power consumption.

#### New Diamond Heat Exchanger

Due to the diamond design, air passages are longer and help realise higher exchange efficiency.



#### Quiet

- At an ultra quiet 14dB, it is the quietest product in its class\*.
- Blocks outside noise for a more comfortable environment.

\*On lowest fan speed.



#### **Energy Efficient**

- The highest energy saving in its class. (8.5W minimum input power)
- Saves heating and cooling costs by minimising energy loss occurring during ventilation.

#### FAN SPEED SETTING

#### Widely Adjustable Fan Speed

This model can operate at four main fan speeds. In addition, each speed has a range setting of approximately 25, 50, 75 and 100%, allowing optimum air volume control.

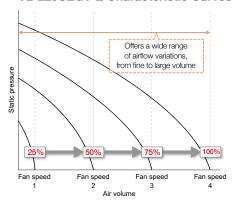
When used in combination with the  $CO_2$  sensor or timer function, the air volume can be controlled according to conditions that realise better performance and reduce power consumption.

#### Fan speed precise adjustment function

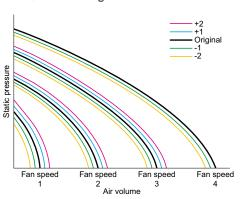
Each main fan speed value can be further adjusted slightly. Use the PZ-61DR-E remote controller to adjust the speed.

- 1. Considering the total hours of Lossnay operation (filter clogging), the fan power can be adjusted automatically after a given period of time.
- 2. After the unit is installed, if the air volume is slightly lower or higher than the desired airflow, it is possible to make fine adjustments. (Fan speed 4 is available only 1 down and 2 down)

#### VL-220CZGV-E Characteristic Curves

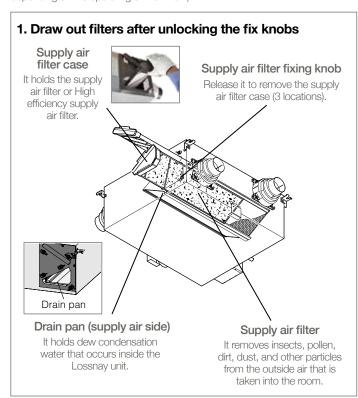


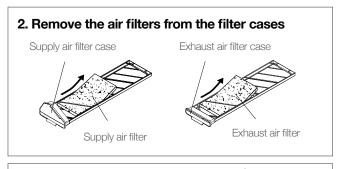
#### P-Q Curve Image

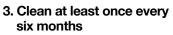


## **MAINTENANCE**

To keep the Lossnay unit in optimal condition, clean dirt and dust from the filters and the drain pan periodically (at least once every six months or more, depending on the operating environment).





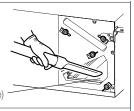


Lightly tap or remove dust with a vacuum cleaner



4. The Drain pan can be cleaned with a vacuum cleaner

Drain pan (Supply air side)



## CONTROL


#### Multi Ventilation (Power Supply/Exhaust) Mode

This mode allows the air supply/exhaust balance to be varied dynamically. The supply/exhaust balance can be selected to suit the usage environment.



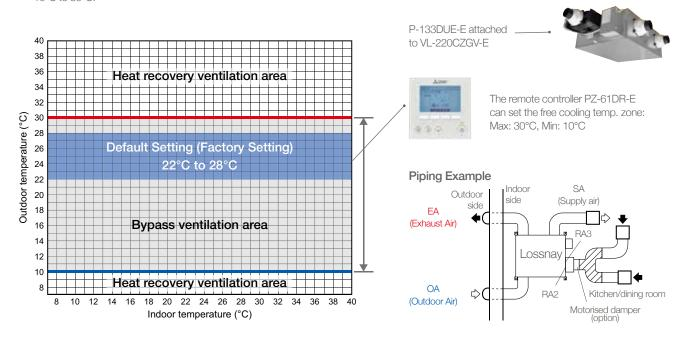
#### **Weekly Timer**

The operation pattern for each day of the week. On/Off and air volume can be set using the weekly timer function (up to eight zones per day). This function contributes to enhanced energy saving operation.

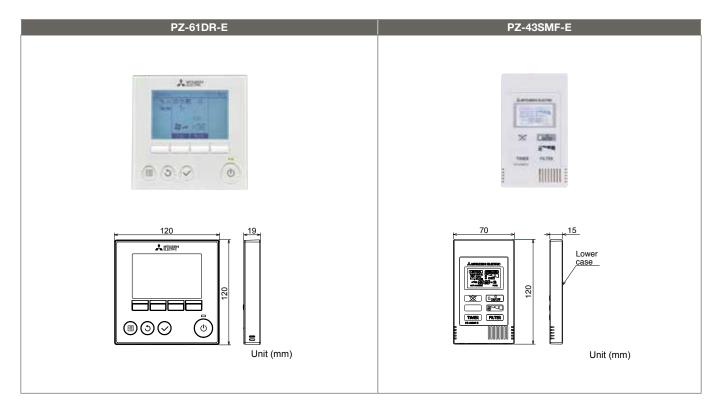


#### **Free Cooling Mode**

During the summer season, the free cooling mode draws cooler outside air into the room. This mode contributes to reduced loads on air conditioning. For this operation, an optional bypass damper P-133DUE-E is required. The user is able to set the OA temp. Depending on the preference between 10°C to 30°C.



# Remote Controllers




Function	PZ-61D	R-E	PZ-43	SSMF-E
(Communicating Mode)	LGH-RVX/RVXT	VL-220CZGV-E	LGH-RVX/RVXT	VL-220CZGV-E
Fan speed selection	4 fan speeds	4 fan speeds	2 of 4 fan speeds	2 of 4 fan speeds
Ventilation mode selection	Energy recovery / Bypass / Auto	Heat recovery / Bypass / Auto (available with optional parts P-133DUE-E)	Energy recovery / Bypass / Auto	Heat recovery / Bypass / Auto (available with optional parts P-133DUE-E)
Night purge (time)	Anytime schedule	No	No	No
Night purge (fan speed)	Selectable from 4 fan speeds	No	No	No
Function setting from RC	Yes	Yes	No	No
Bypass temp. free setting	Yes	Yes (available with optional parts P-133DUE-E)	No	No
Heater-On temp. free setting	Yes	No	No	No
Fan power change after installation	Yes	Yes	No	No
On/Off timer	Yes	Yes	Yes	Yes
Auto-Off timer	Yes	Yes	No	No
Weekly timer	Yes	Yes	No	No
Operation restrictions (On/Off, ventilation mode, fan speed)	Yes	Yes (ventilation mode is available with optional parts P-133DUE-E)	No	No
Operation restrictions (fan speed skip setting)	Yes	Yes	No	No
Screen contrast adjustment	Yes	Yes	No	No
Language selection	Yes (8 languages)	Yes (8 languages)	No (English Only)	No (English Only)
Initialising remote controller	Yes	Yes	No	No
Filter cleaning sign	Yes	Yes	Yes	Yes
Lossnay core cleaning sign	Yes	No	No	No
Error indication	Yes	Yes	Yes	Yes
Error history	Yes	Yes	No	No

# **Optional Parts**

#### Standard filter

Replacement components for the standard air filter supplied with the Lossnay LGH main unit.



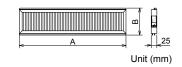
Model	Dimen	ension (mm) Number of filters per se			Applicable	Filter	
	Α	В	С	Supply	Exhaust	model	material
PZ-15RF <sub>8</sub> -E	557	130	20	1	1	LGH-15RVX-E	
PZ-25RF <sub>8</sub> -E	333	156	15	2	2	LGH-25RVX-E	
PZ-35RF <sub>8</sub> -E	399	183	20	2	2	LGH-35RVX-E	
PZ-50RF <sub>8</sub> -E	470	183	15	2	2	LGH-50RVX-E GUF-50RD(H)4	Nonwoven filter
PZ-65RF <sub>8</sub> -E	433	218	15	2	2	LGH-65RVX-E	Filtration
PZ-80RF <sub>8</sub> -E	451	243	15	2	2	LGH-80RVX-E LGH-150RVX-E(2sets)	efficiency (EU-G3)
PZ-100RF <sub>8</sub> -E	565	243	15	2	2	LGH-100RVXE GUF-100RD(H)4 LGH-200RVX-E(2sets)	

Model	Air	filters per set		Number of	Applicable model	Filter material
		Α	В	liliters per set	model	materiai
PZ-150RTF-E	Supply	655	290	2	LGH-150RVXT-E	Nonwoven
FZ-1501111-L	Exhaust	655	250	2	LGI I- 130I WAT-L	filter
PZ-250RTF-E	Supply	985	290	2	LGH-200RVXT-E	Filtration efficiency
PZ-200K1F-E	Exhaust	985	250	2	LGH-250RVXT-E	(EU-G3)

#### **High-efficiency Filter**

This high-efficiency filter (with 65% colorimetricity EU-F7:EN779: 2002) can be incorporated inside the Lossnay unit without the need to attach parts from other systems, as done to date.

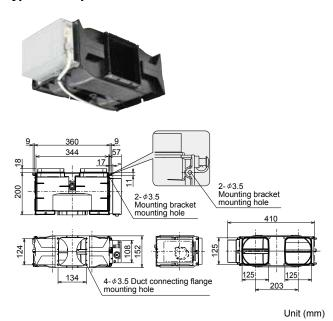




#### Dimension (mm) Model filters per set Applicable model Α В PZ-15RFM-E 553 123 LGH-15RVX-E LGH-25RVX-E PZ-25RFM-E 327 149 2 PZ-35RFM-E 393 175 2 LGH-35RVX-E Noncombu-LGH50RVX-E stible fiber PZ-50RFM-E 464 175 2 GUF-50RD(H)4 (polyester polyolefin) PZ-65RFM-E 209 2 LGH-65RVX-E (EU-F7:EN LGH-80RVX-E PZ-80RFM-E 2 779:2002) LGH-150RVX-E(2 sets) LGH-100RVX-E PZ-100RFM-E GUF-100RD(H)4 236 LGH-200RVX-E(2 sets)

#### Optional Parts for VL-220CZGV-E

#### Bypass damper



	High Efficiency Supply Air filter	Medium Efficiency Exhaust Air Filter	Standard Replacement Filter
Filter type			
Model	P-220SHF-E	P-220EMF-E	P-220F-E
Classification (EN779:2012)	M6	G4	G3
Approximate Service Life	1 year (replacement) Cannot be cleaned	2 year (replacement) Clean approximately once every 6 months	Replace when broken Can be washed with water and reused 4 times. Clean approximately once every 6 months.

Certain ratings and specifications may change due to product improvements or modifications, refer to product manuals for safety precautions.

# **SPECIFICATIONS**

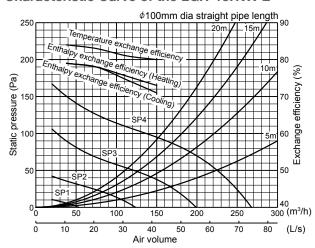
# LGH-15/25RVX-E



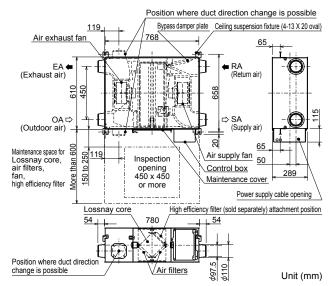
Model			LGH-15RVX-E								LGH-25RVX-E								
Electrical power supply				220-24	0V/50H	lz, 220	V/60Hz	· · · · · · · · · · · · · · · · · · ·				220-24	0V/50H	lz, 220'	V/60Hz	Z			
Ventilation mode		He	at reco	very mo	ode		Bypass	mode		He	at reco	very mo	ode	Bypass mode					
Fan speed		SP4	SP3	SP2	SP1	SP4	SP3	SP2	SP1	SP4	SP3	SP2	SP1	SP4	SP3	SP2	SP1		
Running current (A)		0.40	0.24	0.15	0.10	0.41	0.25	0.15	0.10	0.48	0.28	0.16	0.10	0.48	0.29	0.16	0.11		
Input power (W)			28	14	7	52	28	14	8	62	33	16	7.5	63	35	17	9		
Air volume	(m³/h)	150	113	75	38	150	113	75	38	250	188	125	63	250	188	125	63		
All volume	(L/s)	42	31	21	10	42	31	21	10	69	52	35	17	69	52	35	17		
External static pressure (Pa)		95	54	24	6	95	54	24	6	85	48	21	5	85	48	21	5		
Temperature exchange efficiency	/ (%)	80.0	81.0	83.0	84.0			_	_	79.0	80.0	82.0	86.0	_	_	_			
Enthalpy exchange efficiency (%)	Heating	73.0	75.5	78.0	79.0				_	69.5	72.0	76.0	83.0						
Littialpy exchange efficiency (70)	Cooling	71.0	74.5	78.0	79.0				_	68.0	70.0	74.5	83.0	_		_			
Noise (dB) (Measured at 1.5m under the centre of unit in an anechoic chamber)		28.0	24.0	19.0	17.0	29.0	24.0	19.0	18.0	27.0	22.0	20.0	17.0	27.5	23.0	20.0	17.0		
Weight (kg)					2	0				23									
Specific energy consumption cla	ss				P	4							A	4					

<sup>\*</sup>The Air outlets noise (45 angle, 1.5 metres in front of the unit) is about 13dB(LGH-15RVX-E) / 15dB(LGH-25RVX-E) greater than the indicated value (at Fan speed 4).

#### Characteristic Curve of the LGH-15RVX-E

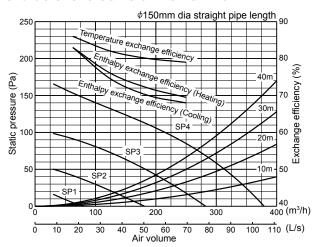


#### Dimensions of the LGH-15RVX-E

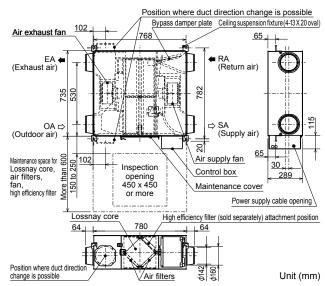


#### \*Certain ratings and specifications may change due to product improvements or modifications.

#### Characteristic Curve of the LGH-25RVX-E



#### Dimensions of the LGH-25RVX-E



<sup>\*</sup>The running current, the input power, the efficiency and the noise are based on the rating air volume, and 230V/50Hz.

<sup>\*</sup>For the specification at the other frequency contact your dealer.

<sup>\*</sup>Figures in the chart are measured according to Japan Industrial Standard (JIS B 8628). Characteristic Curves are measured by chamber method.

<sup>\*</sup>Refer to the product manuals for safety precautions.

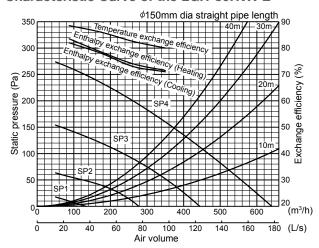
# LGH-35/50RVX-E



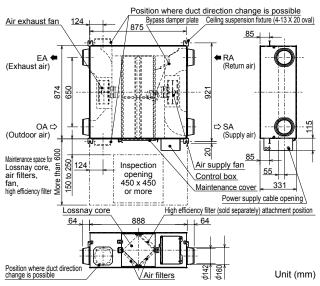
Model				L	GH-35	RVX-	E					L	GH-50	DRVX-	E		
Electrical power supply				220-24	0V/50H	lz, 220	V/60Hz			220-240V/50Hz, 220V/60Hz							
Ventilation mode		Heat recovery mode					Bypass	s mode		He	at reco	very mo	ode	Bypass mode			
Fan speed		SP4	SP3	SP2	SP1	SP4	SP3	SP2	SP1	SP4	SP3	SP2	SP1	SP4	SP3	SP2	SP1
Running current (A)		0.98	0.54	0.26	0.12	0.98	0.56	0.28	0.13	1.15	0.59	0.26	0.13	1.15	0.59	0.27	0.13
Input power (W)		140	70	31	11	145	72	35	13	165	78	32	12	173	81	35	14
Air volume	(m³/h)	350	263	175	88	350	263	175	88	500	375	250	125	500	375	250	125
All volume	(L/s)	97	73	49	24	97	73	49	24	139	104	69	35	139	104	69	35
External static pressure (Pa)		160	90	40	10	160	90	40	10	120	68	30	8	120	68	30	8
Temperature exchange efficiency	/ <b>(</b> %)	80.0	82.5	86.0	88.5	_	_	_	_	78.0	81.0	83.5	87.0	_	_	_	_
Enthalpy exchange efficiency (%)	Heating	71.5	74.0	78.5	83.5	_	_	_	_	69.0	71.0	75.0	82.5	_	_	_	_
Entirally exchange entirelity (76)	Cooling	71.0	73.0	78.0	82.0	_	_	_	_	66.5	68.0	72.5	82.0	_	_	_	
Noise (dB) (Measured at 1.5m under the centro		32.0	28.0	20.0	17.0	32.5	28.0	20.0	18.0	34.0	28.0	19.0	18.0	35.0	29.0	20.0	18.0
Weight (kg)					3	0							3	3			

<sup>\*</sup>The Air outlets noise (45 angle, 1.5 metres in front of the unit) is about 12dB(LGH-35RVX-E) / 18dB(LGH-50RVX-E) greater than the indicated value (at Fan speed 4).

#### Characteristic Curve of the LGH-50RVX-E

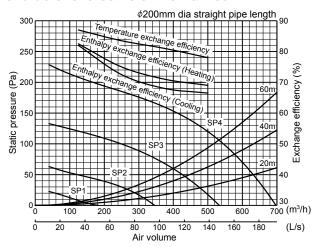


#### Dimensions of the LGH-35RVX-E

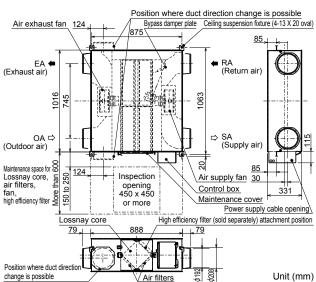


<sup>\*</sup>Certain ratings and specifications may change due to product improvements or modifications.

#### Characteristic Curve of the LGH-35RVX-E



#### Dimensions of the LGH-50RVX-E



<sup>\*</sup>The running current, the input power, the efficiency and the noise are based on the rating air volume, and 230V/50Hz.
\*For the specification at the other frequency contact your dealer.

<sup>\*</sup>Figures in the chart are measured according to Japan Industrial Standard (JIS B 8628). Characteristic Curves are measured by chamber method.

<sup>\*</sup>Refer to the product manuals for safety precautions.

# **SPECIFICATIONS**

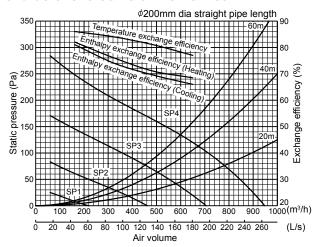
# LGH-65/80RVX-E



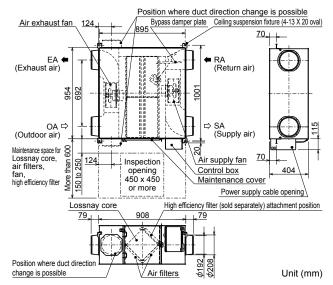
Model			LGH-65RVX-E								LGH-80RVX-E								
Electrical power supply				220-24	-0V/50H	łz, 220	V/60Hz	2			220-240V/50Hz, 220V/60Hz								
Ventilation mode		Hea	at reco	very mo	ode		Bypass	s mode		Hea	at reco	very mo	ode	Bypass mode					
Fan speed		SP4	SP3	SP2	SP1	SP4	SP3	SP2	SP1	SP4	SP3	SP2	SP1	SP4	SP3	SP2	SP1		
Running current (A)		1.65	0.90	0.39	0.15	1.72	0.86	0.38	0.16	1.82	0.83	0.36	0.15	1.97	0.86	0.40	0.15		
Input power (W)		252	131	49	15	262	131	47	17	335	151	60	18	340	151	64	20		
Air volume	(m³/h)	650	488	325	163	650	488	325	163	800	600	400	200	800	600	400	200		
All volume	(L/s)	181	135	90	45	181	135	90	45	222	167	111	56	222	167	111	56		
External static pressure (Pa)		120	68	30	8	120	68	30	8	150	85	38	10	150	85	38	10		
Temperature exchange efficiency (	%)	77.0	81.0	84.0	86.0	_	_	_	_	79.0	82.5	84.0	85.0	_	_	_	_		
Enthalpy exchange efficiency (%)	Heating	68.5	71.0	76.0	82.0	_	_	_	_	71.0	73.5	78.0	81.0	_	_	_	_		
Cittialpy exchange efficiency (70)	Cooling	66.0	69.5	74.0	81.0	_	_	_	_	70.0	72.5	78.0	81.0	_	_	_	_		
Noise (dB) (Measured at 1.5m under the centrof unit in an anechoic chamber)		34.5	29.0	22.0	18.0	35.5	29.0	22.0	18.0	34.5	30.0	23.0	18.0	36.0	30.0	23.0	18.0		
Weight (kg)					3	8							4	8					

<sup>\*</sup>The Air outlets noise (45 angle, 1.5 metres in front of the unit) is about 16dB(LGH-65RVX-E) / 24dB(LGH-80RVX-E) greater than the indicated value (at Fan speed 4).

#### Characteristic Curve of the LGH-65RVX-E

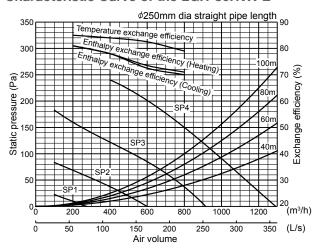


#### Dimensions of the LGH-65RVX-E

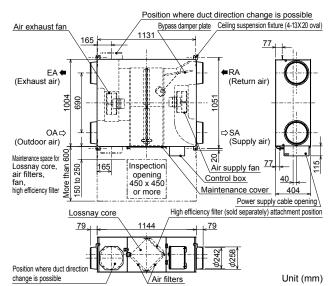


#### \*Certain ratings and specifications may change due to product improvements or modifications.

#### Characteristic Curve of the LGH-80RVX-E



#### Dimensions of the LGH-80RVX-E



<sup>\*</sup>The running current, the input power, the efficiency and the noise are based on the rating air volume, and 230V/50Hz.

<sup>\*</sup>For the specification at the other frequency contact your dealer.

<sup>\*</sup>Use this unit with static pressure 240Pa or less at Fan speed 4. Otherwise the noise level might be large. (Only LGH-80RVX-E)
\*Figures in the chart are measured according to Japan Industrial Standard (JIS B 8628). Characteristic Curves are measured by chamber method.

<sup>\*</sup>Refer to the product manuals for safety precautions.

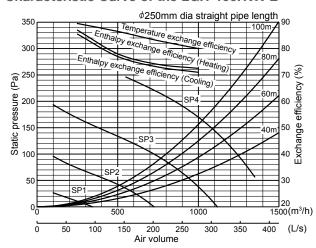
## LGH-100/150RVX-E



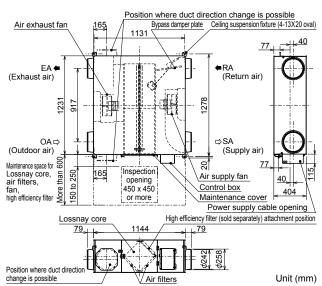
Model			LGH-100RVX-E						LGH-150RVX-E								
Electrical power supply		220-240V/50Hz, 220V/60Hz						220-240V/50Hz, 220V/60Hz									
Ventilation mode		Hea	at reco	very mo	ode	Bypass mode			He	at recov	very mo	ode	Bypass mode				
Fan speed		SP4	SP3	SP2	SP1	SP4	SP3	SP2	SP1	SP4	SP3	SP2	SP1	SP4	SP3	SP2	SP1
Running current (A)		2.50	1.20	0.50	0.17	2.50	1.20	0.51	0.19	3.71	1.75	0.70	0.29	3.85	1.78	0.78	0.30
Input power (W)		420	200	75	21	420	200	75	23	670	311	123	38	698	311	124	44
Air volume	(m³/h)	1000	750	500	250	1000	750	500	250	1500	1125	750	375	1500	1125	750	375
All volume	(L/s)	278	208	139	69	278	208	139	69	417	313	208	104	417	313	208	104
External static pressure (Pa)		170	96	43	11	170	96	43	11	175	98	44	11	175	98	44	11
Temperature exchange efficiency	<i>ı</i> (%)	80.0	83.0	86.5	89.5	_	_	_	_	80.0	82.5	84.0	85.0	_	_	_	_
Enthalpy exchange efficiency (%)	Heating	72.5	74.0	78.0	87.0	_	_	_	_	72.0	73.5	78.0	81.0	_	_	_	_
Entirally exchange entirency (%)	Cooling	71.0	73.0	77.0	85.5	_	_	_	_	70.5	72.5	78.0	81.0	_	_	_	_
Noise (dB) (Measured at 1.5m unde of unit in an anechoic		37.0	31.0	23.0	18.0	38.0	32.0	24.0	18.0	39.0	32.0	24.0	18.0	40.5	33.0	26.0	18.0
Weight (kg)		54					98										

<sup>\*</sup>The Air outlets noise (45 angle, 1.5 metres in front of the unit) is about 21dB(LGH-100RVX-E) / 22dB(LGH-150RVX-E) greater than the indicated value (at Fan speed 4).

#### Characteristic Curve of the LGH-100RVX-E

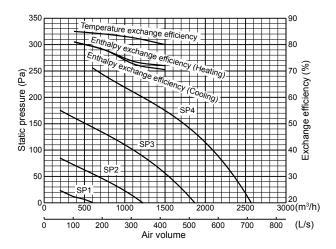


#### Dimensions of the LGH-100RVX-E

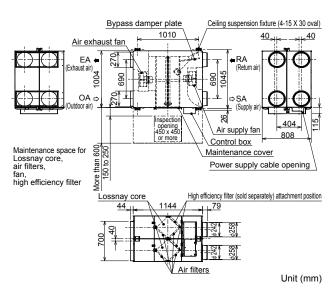


<sup>\*</sup>Certain ratings and specifications may change due to product improvements or modifications.

#### Characteristic Curve of the LGH-150RVX-E



#### Dimensions of the LGH-150RVX-E



<sup>\*</sup>The running current, the input power, the efficiency and the noise are based on the rating air volume, and 230V/50Hz. \*For the specification at the other frequency contact your dealer.

<sup>\*</sup>Use this unit between static pressure 60Pa and 240Pa at Fan speed 4. Otherwise the motor protection may work and reduce its output or the noise level might be larger. (Only LGH-100RVX-E) \*Use this unit with static pressure 250Pa or less at Fan speed 4. Otherwise the noise level might be larger (Only LGH-150RVX-E) \*Figures in the chart are measured according to Japan Industrial Standard (JIS B 8628). Characteristic Curves are measured by chamber method.

<sup>\*</sup>Refer to the product manuals for safety precautions.

# **SPECIFICATIONS**

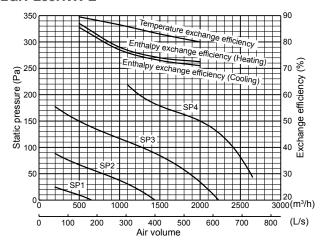
# LGH-200RVX-E



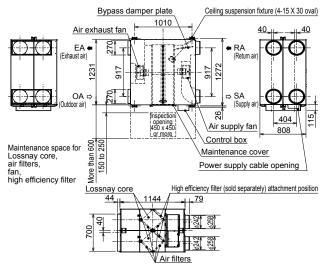
Model		LGH-200RVX-E										
Electrical power supply		220-240V/50Hz, 220V/60Hz										
Ventilation mode			Heat reco	very mode			Bypass	s mode				
Fan speed		SP4	SP3	SP2	SP1	SP4	SP3	SP2	SP1			
Running current (A)		4.88	2.20	0.88	0.33	4.54	2.06	0.87	0.35			
Input power (W)		850	400	153	42	853	372	150	49			
Air volume	(m³/h)	2000	1500	1000	500	2000	1500	1000	500			
Air volume	(L/s)	556	417	278	139	556	417	278	139			
External static pressure (Pa)		150	84	38	10	150	84	38	10			
Temperature exchange efficiency	/ (%)	80.0	83.0	86.5	89.5	_	_	_	_			
Enthalpy exchange efficiency (%)	Heating	72.5	74.0	78.0	87.0	_	_	_	_			
Entirally exchange entirency (%)	Cooling	71.0	73.0	77.0	85.5	_	_	_	_			
Noise (dB) (Measured at 1.5m under the centre of unit in an anechoic chamber)		40.0	36.0	28.0	18.0	41.0	36.0	27.0	19.0			
Weight (kg)			110									

<sup>\*</sup>The Air outlets noise (45 angle, 1.5 metres in front of the unit) is about 21dB greater than the indicated value (at Fan speed 4).

#### Characteristic Curve of the LGH-200RVX-E



#### Dimensions of the LGH-200RVX-E



Unit (mm)

<sup>\*</sup>The running current, the input power, the efficiency and the noise are based on the rating air volume, and 230V/50Hz.
\*For the specification at the other frequency contact your dealer.

<sup>\*</sup>Use this unit between static pressure 50Pa and 220Pa at Fan speed 4. Otherwise the motor protection may work and reduce its output or the noise level might be large. \*Figures in the chart are measured according to Japan Industrial Standard (JIS B 8628). Characteristic Curves are measured by chamber method.

<sup>\*</sup>Certain ratings and specifications may change due to product improvements or modifications.

<sup>\*</sup>Refer to the product manuals for safety precautions.

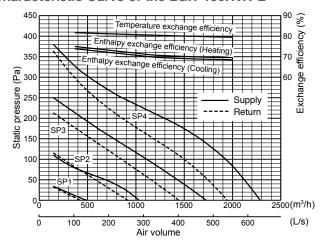
# LGH-150/200RVXT-E



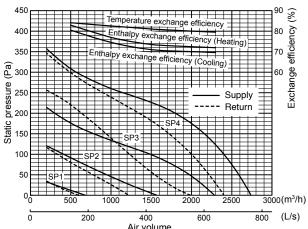
Model			LGH-150RVXT-E							LGH-200RVXT-E							
Electrical power supply		220-240V/50Hz, 220V/60Hz						220-240V/50Hz, 220V/60Hz									
Ventilation mode		He	at reco	very mo	ode		Bypass	s mode		Не	at reco	very mo	ode	Bypass mode			
Fan speed		SP4	SP3	SP2	SP1	SP4	SP3	SP2	SP1	SP4	SP3	SP2	SP1	SP4	SP3	SP2	SP1
Running current (A)		4.30	2.40	1.10	0.36	3.40	1.80	0.77	0.31	5.40	2.70	1.10	0.39	5.00	2.20	0.85	0.34
Input power (W)		792	421	176	48	625	334	134	37	1000	494	197	56	916	407	150	45
Air volume	(m³/h)	1500	1125	750	375	1500	1125	750	375	2000	1500	1000	500	2000	1500	1000	500
Air volume	(L/s)	417	313	208	104	417	313	208	104	556	417	278	139	556	417	278	139
External static pressure (Pa)	Supply	175	98	44	11	175	98	44	11	175	98	44	11	175	98	44	11
External static pressure (Fa)	Return	100	56	25	6	100	56	25	6	100	56	25	6	100	56	25	6
Temperature exchange efficiency	<b>(%)</b>	80.0	80.5	81.0	81.5	_	_	_	_	80.0	81.0	82.5	84.0	_	_	_	_
Enthalpy exchange efficiency (%)	Heating	70.0	71.0	73.0	75.0	_	_	_	_	72.5	73.5	77.0	83.0	_	_	_	_
Entitially exchange entitlency (%)	Cooling	69.0	70.0	72.0	74.0	_	_	_	_	70.0	71.0	74.5	80.5	_	_	_	_
Noise (dB)		39.5	35.5	29.5	22.0	39.0	33.0	26.5	20.5	39.5	35.5	28.0	22.0	40.5	34.5	27.0	20.5
Weight (kg)		156						159									

<sup>\*</sup>The running current, the input power, the efficiency and the noise are based on the rating air volume, and 230V/50Hz.

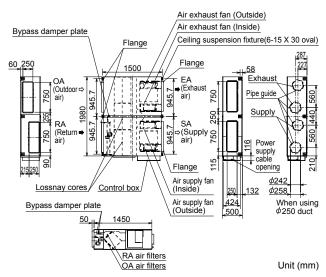
#### Characteristic Curve of the LGH-150RVX-E



# Characteristic Curve of the LGH-200RVX-E

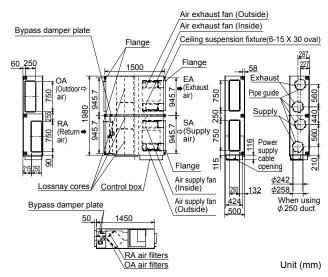


#### Dimensions of the LGH-150RVX-E



#### \*Certain ratings and specifications may change due to product improvements or modifications.

#### Dimensions of the LGH-200RVX-E



<sup>\*</sup>For the specification at the other frequency contact your dealer.
\*Figures in the chart are measured according to Japan Industrial Standard (JIS B 8628). Characteristic Curves are measured by chamber method.

<sup>\*</sup>Refer to the product manuals for safety precautions.

# **SPECIFICATIONS**

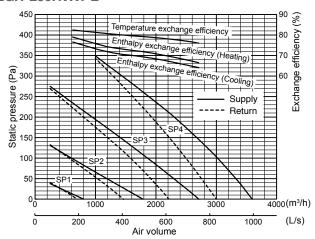
# LGH-250RVXT-E



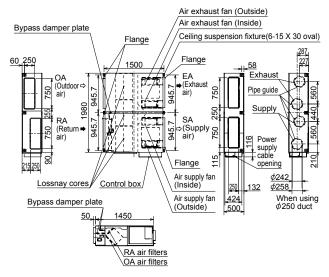
Model		LGH-250RVXT-E										
Electrical power supply		220-240V/50Hz, 220V/60Hz										
Ventilation mode			Heat reco	very mode			Bypass	s mode				
Fan speed	SP4	SP3	SP2	SP1	SP4	SP3	SP2	SP1				
Running current (A)		7.60	3.60	1.40	0.57	6.90	3.10	1.30	0.49			
Input power (W)		1446	687	244	82	1298	587	212	69			
Air volume	(m³/h)	2500	1875	1250	625	2500	1875	1250	625			
Air volume	(L/s)	694	521	347	174	694	521	347	174			
External static pressure (Pa)	Supply	175	98	44	11	175	98	44	11			
External static pressure (Fa)	Return	100	56	25	6	100	56	25	6			
Temperature exchange efficiency	/ (%)	77.0	79.0	80.5	82.5	_	_	_	_			
Enthalpy exchange efficiency (%)	Heating	68.0	71.5	74.0	79.0	_	_	_	_			
Enthalpy exchange efficiency (%)	Cooling	65.5	69.0	71.5	76.5	_	_	_	_			
Noise (dB)	43.0	39.0	32.0	24.0	44.0	38.5	31.0	22.5				
Weight (kg)		198										

<sup>\*</sup>The running current, the input power, the efficiency and the noise are based on the rating air volume, and 230V/50Hz.

#### Characteristic Curve of the LGH-250RVXT-E



#### Dimensions of the LGH-250RVXT-E



Unit (mm)

<sup>\*</sup>For the specification at the other frequency contact your dealer.
\*Figures in the chart are measured according to Japan Industrial Standard (JIS B 8628). Characteristic Curves are measured by chamber method.

<sup>\*</sup>Certain ratings and specifications may change due to product improvements or modifications.

<sup>\*</sup>Refer to the product manuals for safety precautions.

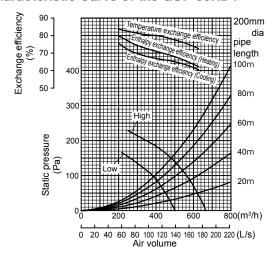
# GUF-50/100RD4



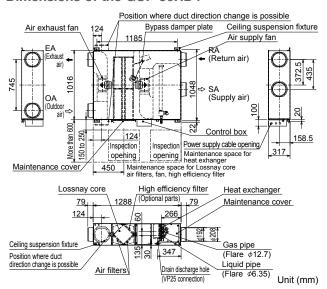
Model			GUF-	50RD4		GUF-100RD4				
Electrical power supply			220-240	OV/50Hz		220-240V/50Hz				
Ventilation mode		Heat recov	very mode	Bypass	s mode	Heat reco	very mode	Bypass mode		
Fan speed		High	Low	High	Low	High	Low	High	Low	
Running current (A)		1.15	0.70	1.15	0.70	2.20	1.73	2.25	1.77	
Input power (W)		235-265	150-165	235-265	150-165	480-505	370-395	490-515	385-410	
Air volume	(m³/h)	500	400	500	400	1000	800	1000	800	
	(L/s)	139	111	139	111	278	222	278	222	
External static pressure (Pa)		140	90	140	90	140	90	140	90	
Temperature exchange efficiency	y (%)	77.5	80	_	_	79.5	81.5	_	_	
Enthalpy exchange efficiency (%)	Heating	68	71	_	_	71	74	_	_	
Enthalpy exchange eniciency (%)	Cooling	65	67	_	_	69	71	_	_	
Cooling capacity (kW)			5.57	(1.94)		11.44(4.12)				
Heating capacity (kW)			6.21	(2.04)		12.56(4.26)				
Capacity equivalent to the indoor	r unit		P:	32			P	53		
Noise (dB) (Measured at 1.5m under of the unit)	33.5-34.5	29.5-30.5	35-36	29.5-30.5	38-39	34-35	38-39	35-36		
Weight (kg)			4	.8		82				

<sup>\*</sup>Cooling/Heating capacity indicates the maximum value at operation under the following conditions.

#### Characteristic Curve of the GUF-50RD4

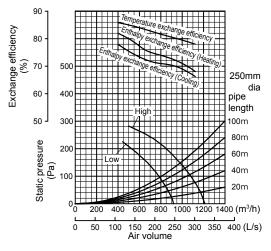


#### **Dimensions of the GUF-50RD4**

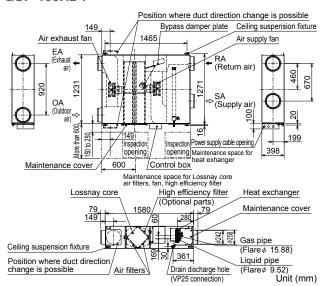


<sup>\*</sup>Certain ratings and specifications may change due to product improvements or modifications.

#### Characteristic Curve of the GUF-100RD4



#### **GUF-100RD4**



Cooling: Indoor: 27°cDB/19°cWB Outdoor: 35°cDB/24°cWB Heating: Indoor: 20°cDB/13.8°cWB Outdoor: 7°cDB/6°cWB

<sup>\*</sup>The figures in( ) indicates heat recovering capacity of heat exchange core.

<sup>\*</sup>Figures in the chart are measured according to Japan Industrial Standard (JIS B 8628). Characteristic Curves are measured by chamber method.

<sup>\*</sup>Refer to the product manuals for safety precautions.

# **SPECIFICATIONS**

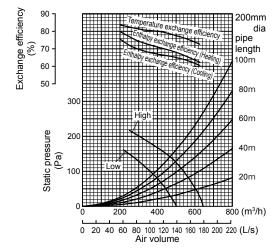
# GUF-50/100RDH4



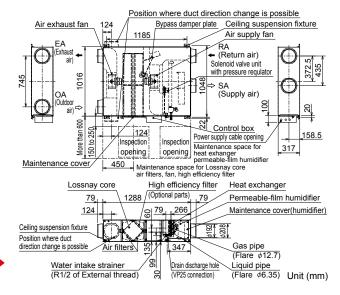
Model			GUF-5	0RDH4		GUF-100RDH4				
Electrical power supply			220-240	OV/50Hz		220-240V/50Hz				
Ventilation mode		Heat reco	very mode	Bypass	s mode	Heat recovery mode Bypass mode				
Fan speed		High	Low	High	Low	High	Low	High	Low	
Running current (A)		1.15	0.70	1.15	0.70	2.20	1.76	2.25	1.77	
Input power (W)		235-265	150-165	235-265	150-165	480-505	385-400	490-515	385-410	
(m³/h		500	400	500	400	1000	800	1000	800	
Air volume	(L/s)	139	111	139	111	278	222	278	222	
External static pressure (Pa)		125	80	125	80	135	86	135	86	
Temperature exchange efficiency (%)		77.5	80	_	_	79.5	81.5	_	_	
Fathalassa (0/) Heating		68	71	_	_	71	74	_	_	
Enthalpy exchange efficiency (%)	ooling	65	67	_	_	69	71	_	_	
Cooling capacity (kW)			5.57	(1.94)	`	11.44(4.12)				
Heating capacity (kW)			6.21	(2.04)		12.56(4.26)				
Capacity equivalent to the indoor ur	nit		P:	32			P	63		
Humidifying					Permeable f	ilm humidifier				
Humidifier Humidifying capacity(kg/	h)		2.7(he	eating)			5.4(he	eating)		
Water supply pressure			Minim	um pressure :	2.0 × 10⁴Pa	Maximum pre	ssure : 49.0 ×	10 <sup>4</sup> Pa		
Noise (dB) (Measured at 1.5m under the unit)	ne centre	33.5-34.5	29.5-30.5	35-36	29.5-30.5	38-39	34-35	38-39	35-36	
Weight (kg)			51(filled wit	h water 55)			88(filled wit	h water 96)		

<sup>\*</sup>Cooling/Heating capacity indicates the maximum value at operation under the following conditions.

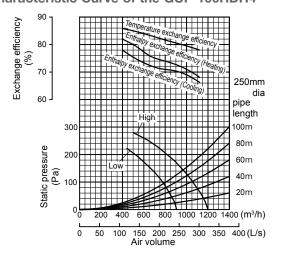
#### Characteristic Curve of the GUF-50RDH4



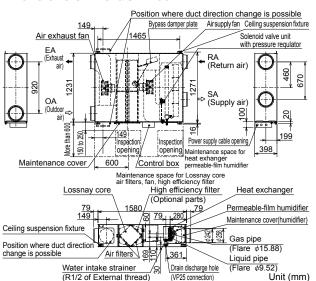
#### Dimensions of the GUF-50RDH4



#### Characteristic Curve of the GUF-100RDH4



#### Dimensions of the GUF-100RDH4



Cooling: Indoor: 27°cDB/19°cWB Outdoor: 35°cDB/24°cWB Heating: Indoor: 20°cDB/13.8°cWB Outdoor: 7°cDB/6°cWB

The figures in( ) indicates heat recovering capacity of heat exchange core.


<sup>\*</sup>Figures in the chart are measured according to Japan Industrial Standard (JIS B 8628). Characteristic Curves are measured by chamber method.



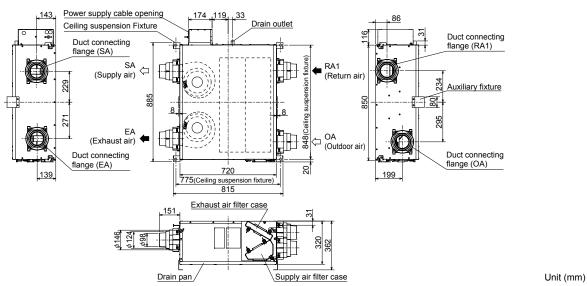
# VL-220CZGV-E

Model		VL-220CZGV-E									
Electrical power supply		220-240V/50Hz 220V/60Hz									
Ventilation mode		Heat recovery mode									
Fan speed		Fan speed 4	Fan speed 3	Fan speed 2	Fan speed 1						
Running current		0.60	0.29	0.18	0.11						
Input power (W)		80	35	18.5	8.5						
Air volume	(m³/h)	230	165	120	65						
All volume	(L/s)	64	46	33	18						
External static pressure (Pa)		164	84	44	13						
Temperature exchange efficience	y (%)	82.0	84.0	85.0	86.0						
Noise (dB)		31.0	31.0 25.0 19.0								
Weight (kg)		31									
Specific energy consumption cla	ass	A									

#### Characteristic Curve of the VL-220CZGV-E




#### Dimensions of the VL-220CZGV-E



29

# NOTES



# NOTES

